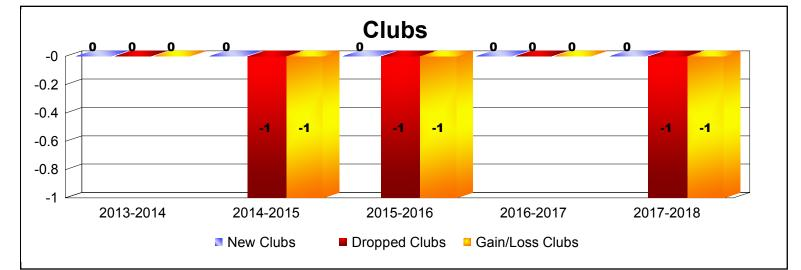
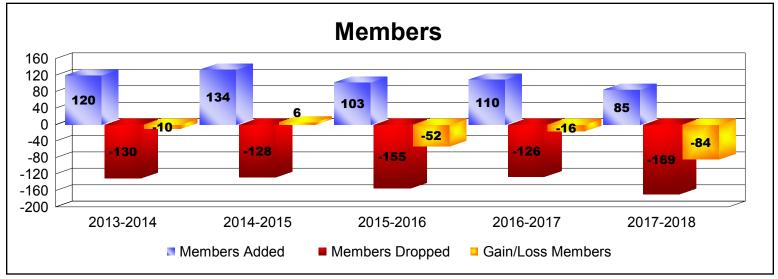
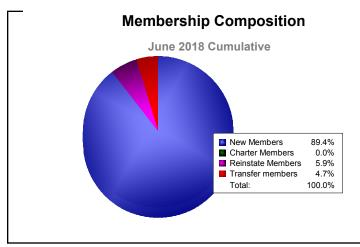
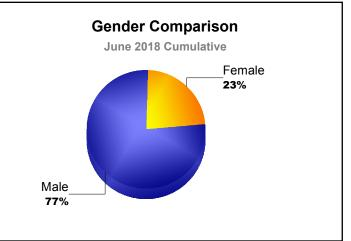
## **District 5M 11 MINNESOTA**

Year	New Clubs	Dropped Clubs	Gain/ Loss Clubs	New Members	Charter Members	Reinstate Members	Transfer Members	Total Member Added	Total Members Dropped	Gain/ Loss Members
2013-2014	0	0	0	110	1	3	6	120	-130	-10
2014-2015	0	-1	-1	120	1	6	7	134	-128	6
2015-2016	0	-1	-1	86	1	13	3	103	-155	-52
2016-2017	0	0	0	101	1	3	5	110	-126	-16
2017-2018	0	-1	-1	76	0	5	4	85	-169	-84
Average	0	-1	-1	99	1	6	5	110	-142	-31









## **District 5M 11 MANITOBA**

